



6. ESN Member parties election results of the last EP election (2024)

Berlin, 26.08.2024

We, the undersigned, hereby provide you with the results of the last European Parliament election (2024) for the individual member parties summarised and in detail below.

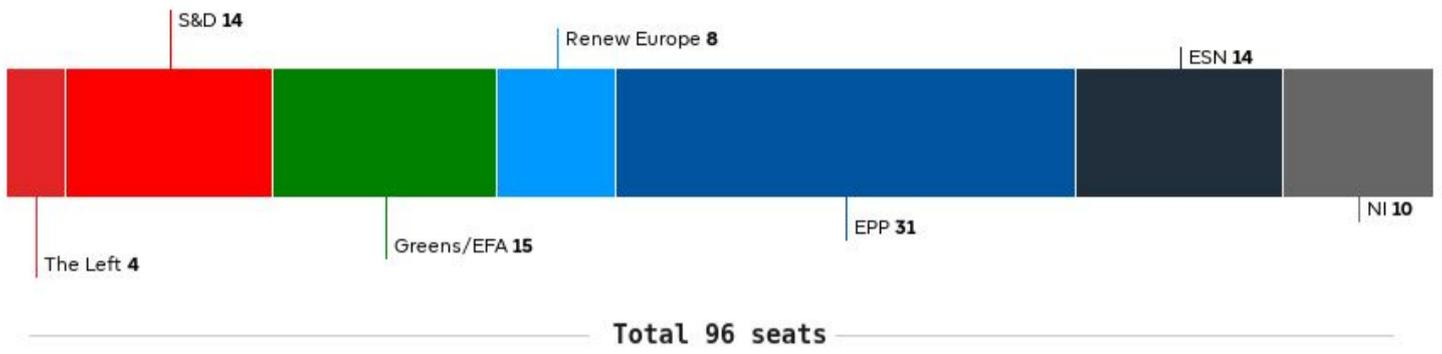
Name	Acronym	Country	National result
Alternative für Deutschland	AfD	Germany	15,90%
Vazrazhdane	W	Bulgaria	13,98%
Hnutie Republika	REP	Slovakia	12,53%
Nowa Nadzieja (with coalition Konfederacja)	NN	Poland	12,08%
Mi Hazánk Mozgalom	MHM	Hungary	6,71%
Svoboda a přímá demokracie (with coalition SPD a Trikolora)	SPD	Czechia	5,73%
Reconquête (with coalition La France fière)	Rec!	France	5,47%
Tautos ir teisingumo sąjunga	TTS	Lithuania	5,45%
Forum voor Democratie	FvD	Netherlands	2,49%

Authorised signatories:


Dr. Alexander Sell
Chairman


Alexander Jungbluth
Deputy Chairman

Seats by political group
Germany - Constitutive session



Political groups in the European Parliament

- **EPP** - Group of the European People's Party (Christian Democrats)
- **S&D** - Group of the Progressive Alliance of Socialists and Democrats in the European Parliament
- **PfE** - Patriots for Europe
- **ECR** - European Conservatives and Reformists Group
- **Renew Europe** - Renew Europe Group
- **Greens/EFA** - Group of the Greens/European Free Alliance
- **The Left** - The Left group in the European Parliament - GUE/NGL
- **ESN** - Europe of Sovereign Nations
- **NI** - Non-attached Members

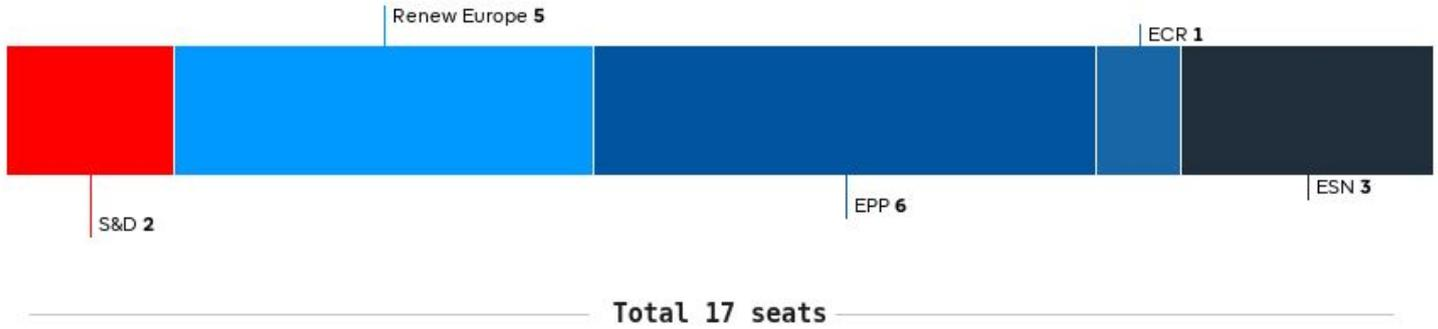
Results by national party

Germany - Official results

CDU/CSU - Christlich Demokratische Union Deutschlands/Christlich-Soziale Union in Bayern	30.00%
AfD - Alternative für Deutschland	15.90%
SPD - Sozialdemokratische Partei Deutschlands	13.90%
Die Grünen - Bündnis 90/Die Grünen	11.90%
BSW - Bündnis Sahra Wagenknecht - Für Vernunft und Gerechtigkeit	6.20%
FDP - Freie Demokratische Partei	5.20%
Die Linke - Die Linke	2.70%
FW - Freie Wähler	2.70%
Volt - Volt Deutschland	2.60%
Die Partei - Partei für Arbeit, Rechtsstaat, Tierschutz, Elitenförderung und basisdemokratische Initiative	1.90%
Tierschutzpartei - Partei Mensch Umwelt Tierschutz	1.40%
Familie - Familien-Partei Deutschlands	0.60%
ÖDP - Ökologisch-Demokratische Partei	0.60%
PdF - Partei des Fortschritts	0.60%
Piratenpartei - Piratenpartei Deutschland	0.50%
Other parties - Other parties	3.30%

Seats by political group

Bulgaria - Constitutive session



Political groups in the European Parliament

- **EPP** - Group of the European People's Party (Christian Democrats)
- **S&D** - Group of the Progressive Alliance of Socialists and Democrats in the European Parliament
- **PfE** - Patriots for Europe
- **ECR** - European Conservatives and Reformists Group
- **Renew Europe** - Renew Europe Group
- **Greens/EFA** - Group of the Greens/European Free Alliance
- **The Left** - The Left group in the European Parliament - GUE/NGL
- **ESN** - Europe of Sovereign Nations
- **NI** - Non-attached Members

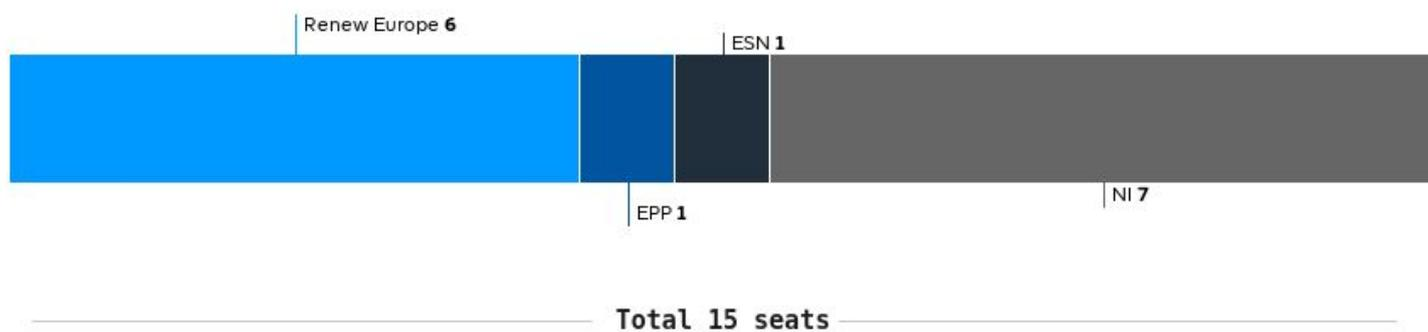
Results by national party

Bulgaria - Official results

GERB - SDS/ГЕРБ - СДС - Coalition Grazhdani za evropeysko razvitie na Bulgariya - Sayuz na demokratichnite sili/Граждани за европейско развитие на България - Съюз на демократичните сили	23.55%
DPS/ДПС - Dvizhenie za prava i svobodi/Движение за права и свободи	14.66%
PP - DV/ПП - ДБ - Coalition Prodolzavame promyanata - Demokratichna Bulgariya/Продължаваме промяната - Демократична България	14.45%
Vazrazhdane/Възраждане - Vazrazhdane/Възраждане	13.98%
BSP/БСП - Bulgarska sotsialisticheska partiy/Българска социалистическа партия	7.01%
ITN/ИТН - Има такъв народ/Има такъв народ	6.04%
Other parties - Other parties	20.31%

Seats by political group

Slovakia - Constitutive session



Political groups in the European Parliament

- **EPP** - Group of the European People's Party (Christian Democrats)
- **S&D** - Group of the Progressive Alliance of Socialists and Democrats in the European Parliament
- **PfE** - Patriots for Europe
- **ECR** - European Conservatives and Reformists Group
- **Renew Europe** - Renew Europe Group
- **Greens/EFA** - Group of the Greens/European Free Alliance
- **The Left** - The Left group in the European Parliament - GUE/NGL
- **ESN** - Europe of Sovereign Nations
- **NI** - Non-attached Members

16/07/2024 - 12:32

All times are GMT+2

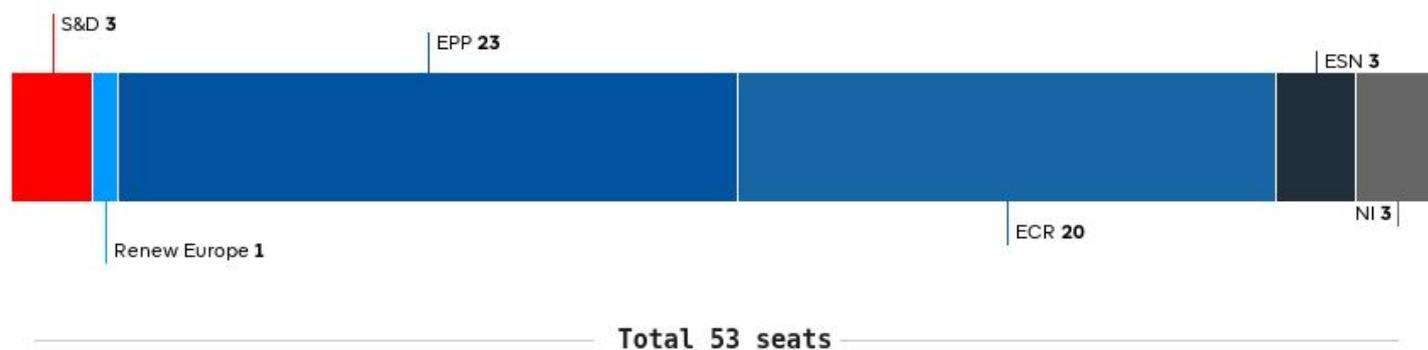
Results by national party

Slovakia - Official results

PS - Progresívne Slovensko	27.81%
Smer - Smer - sociálna demokracia	24.76%
Republika - Republika	12.53%
Hlas - Hlas - sociálna demokracia	7.18%
KDH - Kresťanskodemokratické hnutie	7.14%
SaS - Sloboda a Solidarita	4.92%
Demokrati - Demokrati	4.68%
Aliancia - Maďarská Aliancia/Magyar Szövetség	3.88%
S-ZL - Coalition S-ZL (Slovensko, Za ľudí)	1.98%
SNS - Slovenská národná strana	1.90%
Zdravý rozum - Zdravý rozum	0.93%
ĽSNS - Kotlebovci - Ľudová strana naše Slovensko	0.48%
Other parties - Other parties	1.81%

Seats by political group

Poland - Constitutive session



Political groups in the European Parliament

- **EPP** - Group of the European People's Party (Christian Democrats)
- **S&D** - Group of the Progressive Alliance of Socialists and Democrats in the European Parliament
- **PfE** - Patriots for Europe
- **ECR** - European Conservatives and Reformists Group
- **Renew Europe** - Renew Europe Group
- **Greens/EFA** - Group of the Greens/European Free Alliance
- **The Left** - The Left group in the European Parliament - GUE/NGL
- **ESN** - Europe of Sovereign Nations
- **NI** - Non-attached Members

Results by national party

Poland - Official results



Seats by political group

Hungary - Constitutive session



Total 21 seats

Political groups in the European Parliament

- **EPP** - Group of the European People's Party (Christian Democrats)
- **S&D** - Group of the Progressive Alliance of Socialists and Democrats in the European Parliament
- **PfiE** - Patriots for Europe
- **ECR** - European Conservatives and Reformists Group
- **Renew Europe** - Renew Europe Group
- **Greens/EFA** - Group of the Greens/European Free Alliance
- **The Left** - The Left group in the European Parliament - GUE/NGL
- **ESN** - Europe of Sovereign Nations
- **NI** - Non-attached Members

Results by national party

Hungary - Final results

Fidesz-KDNP - Coalition Fidesz - Magyar Polgári Szövetség - Kereszténydemokrata Néppárt	44.82%
TISZA - Tisztelet és Szabadság Pártja	29.60%
DK-MSZP-P - Coalition DK-MSZP-P (Demokratikus Koalíció, Magyar Szocialista Párt, Párbeszéd-Zöldek)	8.03%
Mi Hazánk - Mi Hazánk Mozgalom	6.71%
Momentum - Momentum Mozgalom	3.70%
MKKP - Magyar Kétfarkú Kutypárt	3.59%
Jobbik - Jobbik - Konzervatívok	0.99%
LMP - Zöldek - Magyarország Zöld Pártja	0.87%
2RK - Második Reformkor	0.68%
MMN - Mindenki Magyarországa Néppárt	0.64%
Memo - Megoldás Mozgalom	0.37%
Other parties - Other parties	0.00%

Seats by political group

Czechia - Constitutive session



Political groups in the European Parliament

- **EPP** - Group of the European People's Party (Christian Democrats)
- **S&D** - Group of the Progressive Alliance of Socialists and Democrats in the European Parliament
- **PfE** - Patriots for Europe
- **ECR** - European Conservatives and Reformists Group
- **Renew Europe** - Renew Europe Group
- **Greens/EFA** - Group of the Greens/European Free Alliance
- **The Left** - The Left group in the European Parliament - GUE/NGL
- **ESN** - Europe of Sovereign Nations
- **NI** - Non-attached Members

16/07/2024 - 12:32

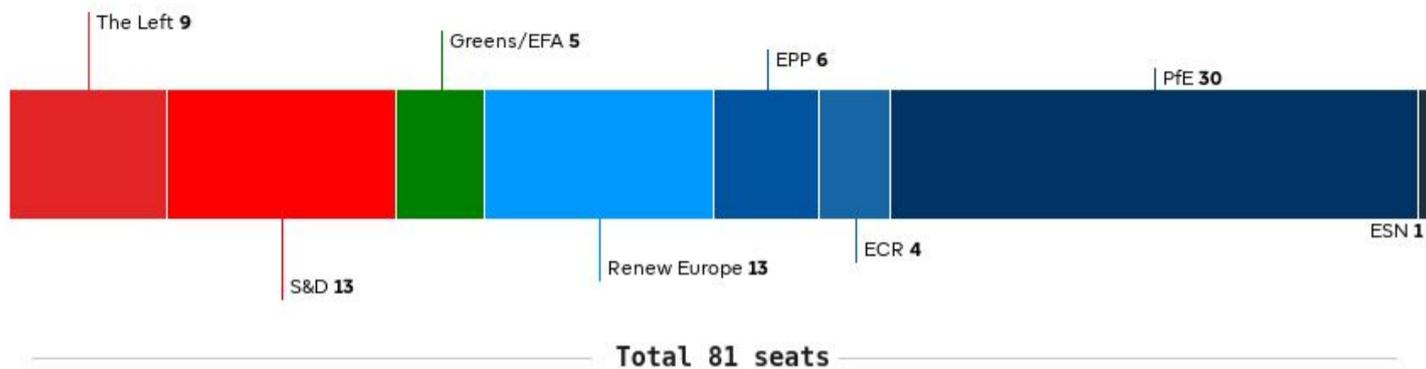
All times are GMT+2

Results by national party

Czechia - Official results

ANO 2011 - ANO 2011	26.14%
SPOLU - Coalition SPOLU (Občanská demokratická strana, Křesťanská a demokratická unie – Československá strana lidová, Tradice Odpovědnost Prosperita 09)	22.27%
Přísaha a Motoristé - Coalition Přísaha a Motoristé (Přísaha – občanské hnutí Roberta Šlachty, AUTO – Motoristé sobě)	10.26%
Stačilo! - Coalition Stačilo! (Komunistická strana Čech a Moravy, Česká strana národně sociální, Spojení demokraté – Sdružení nezávislých)	9.56%
STAN - SLK - Coalition Starostové a osobnosti pro Evropu (Starostové a nezávislí, Starostové pro Liberecký kraj)	8.70%
Piráti - Česká pirátská strana	6.20%
SPD a Trikolora - Coalition SPD a Trikolora (Svoboda a přímá demokracie, Trikolóra hnutí občanů)	5.73%
PRO - Právo Respekt Odbornost - Jindřicha Rajchla	2.15%
SOCDEM - Sociální Demokracie	1.86%
Svobodní - Strana Svobodných Občanů	1.76%
Zelení - Strana zelených	1.55%
Other parties - Other parties	3.82%

Seats by political group
France - Constitutive session



Political groups in the European Parliament

- **EPP** - Group of the European People's Party (Christian Democrats)
- **S&D** - Group of the Progressive Alliance of Socialists and Democrats in the European Parliament
- **PfiE** - Patriots for Europe
- **ECR** - European Conservatives and Reformists Group
- **Renew Europe** - Renew Europe Group
- **Greens/EFA** - Group of the Greens/European Free Alliance
- **The Left** - The Left group in the European Parliament - GUE/NGL
- **ESN** - Europe of Sovereign Nations
- **NI** - Non-attached Members

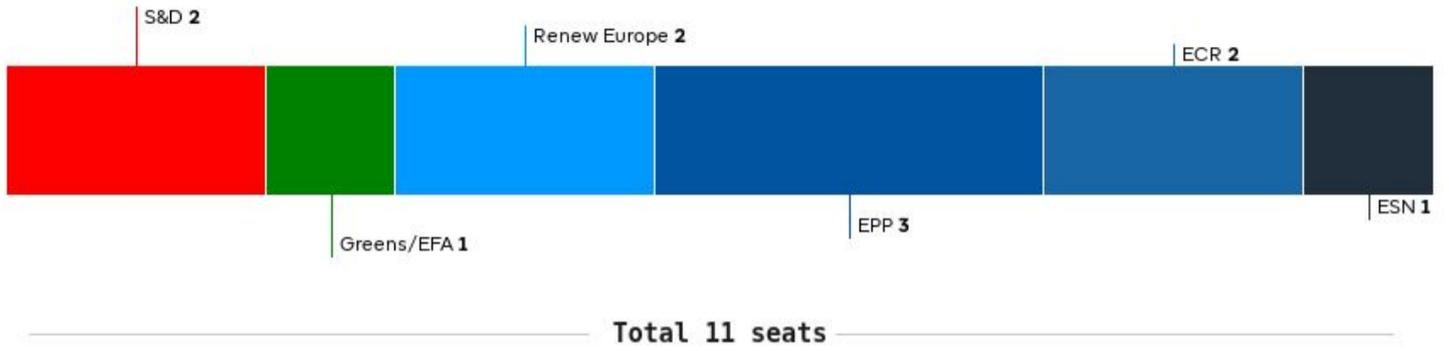
Results by national party

France - Official results

RN - Rassemblement national	31.37%
Besoin d'Europe - Coalition Besoin d'Europe (Renaissance, Modem, Horizons, Parti Radical, Union des démocrates et indépendants)	14.60%
Réveiller l'Europe - Coalition Réveiller l'Europe (Parti socialiste, Place publique)	13.83%
LFI - La France Insoumise	9.89%
LR - Les Républicains	7.25%
LE - EELV - Les Écologistes - Europe Ecologie Les Verts	5.50%
La France fière - Coalition La France fière (Reconquête!, Centre national des indépendants et paysans)	5.47%
Gauche Unie - Coalition Gauche Unie (Parti communiste français, Gauche républicaine et socialiste)	2.36%
AR - Alliance Rurale	2.35%
PA - Parti Animaliste	2.00%
UPR - Union Populaire Républicaine	1.02%
L'Europe ça suffit - Coalition L'Europe ça suffit (Les Patriotes, Via, la voie du peuple)	0.93%
NPA - Nouveau Parti Anticapitaliste	0.15%
Other parties - Other parties	3.28%

Seats by political group

Lithuania - Constitutive session



Political groups in the European Parliament

- **EPP** - Group of the European People's Party (Christian Democrats)
- **S&D** - Group of the Progressive Alliance of Socialists and Democrats in the European Parliament
- **PfE** - Patriots for Europe
- **ECR** - European Conservatives and Reformists Group
- **Renew Europe** - Renew Europe Group
- **Greens/EFA** - Group of the Greens/European Free Alliance
- **The Left** - The Left group in the European Parliament - GUE/NGL
- **ESN** - Europe of Sovereign Nations
- **NI** - Non-attached Members

Results by national party

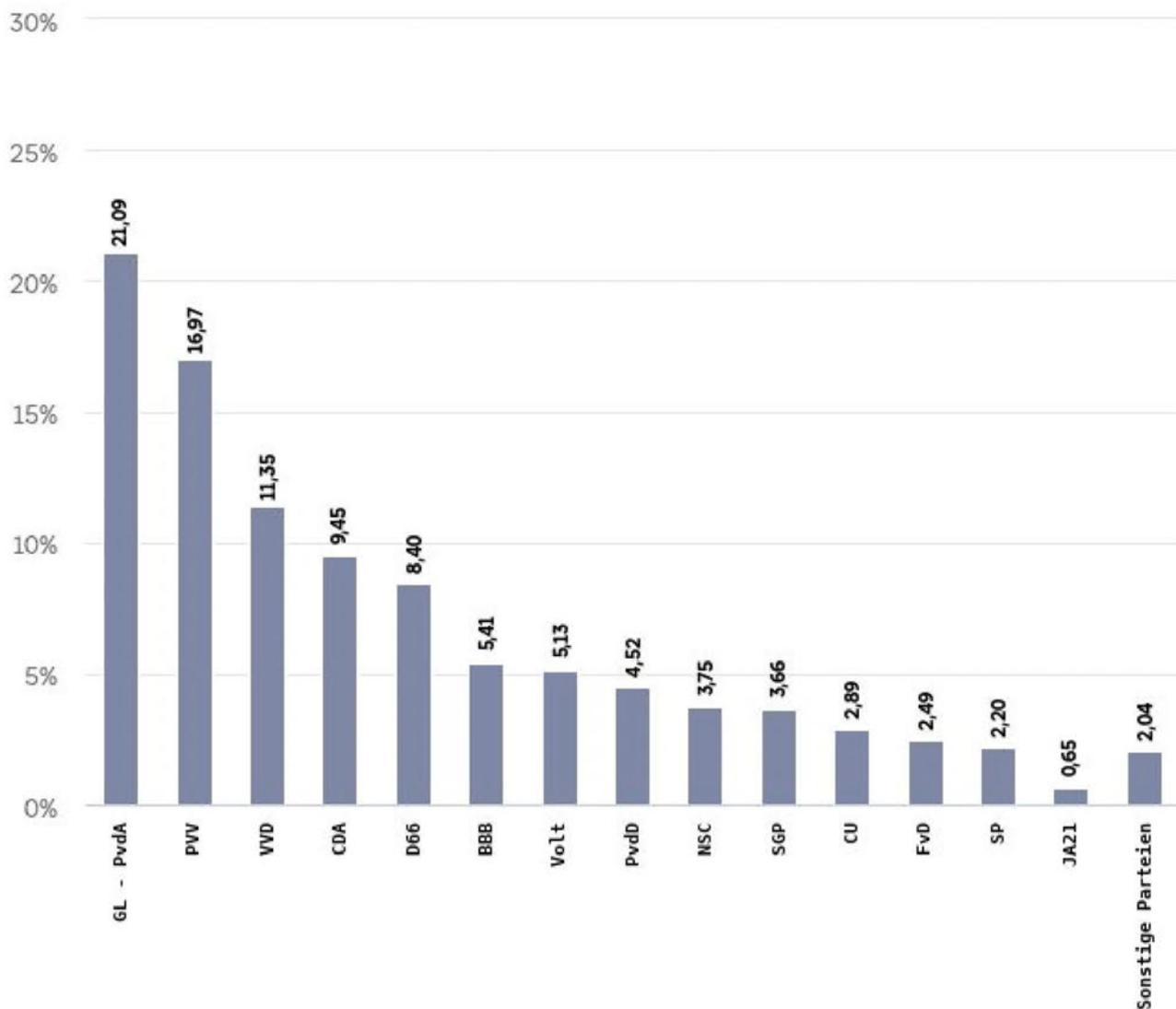
Lithuania - Official results

TS-LKD - Tėvynės Sąjunga - Lietuvos Krikščionys Demokratai	21.33%
LSDP - Lietuvos Socialdemokratų Partija	17.98%
LVŽS - Lietuvos Valstiečių ir Žaliųjų Sąjunga	9.13%
LP - Laisvės partija	8.09%
DSVL - Demokratų sąjunga „Vardan Lietuvos“	5.95%
LLRA-KŠS - Lietuvos lenkų rinkimų akcija - Krikščioniškų šeimų sąjunga	5.78%
LCP - Tautos ir Teisingumo Sąjunga (centristai, tautininkai)	5.45%
LS - Liberalų Sąjūdis	5.41%
LRP - Lietuvos Regionų partija	5.25%
LŽP - Lietuvos žaliųjų partija	4.05%
NS - Nacionalinis susivienijimas	3.79%
DP - Darbo Partija	1.66%
LT - Laisvė ir Teisingumas	1.25%
Other parties - Other parties	4.88%

Ergebnisse nach nationaler Partei - 2024-2029

Niederlande - Endergebnisse

Prozentsatz der Stimmen



Nationale Parteien

GL - PvdA - Coalition GL - PvdA (GroenLinks, PvdA)

PVV - Partij voor de Vrijheid

VVD - Volkspartij voor Vrijheid en Democratie

CDA - Christen-Democratisch Appèl

D66 - Democraten 66

BBB - BoerBurgerBeweging

Volt - Volt Nederland

PvdD - Partij voor de Dieren

NSC - Nieuw Sociaal Contract

SGP - Staatkundig Gereformeerde Partij

CU - ChristenUnie

FvD - Forum voor Democratie

SP - Socialistische Partij

JAZ1 - Juiste Antwoord 2021

Sonstige Parteien - Sonstige Parteien